Clock Bible Verse

What you need

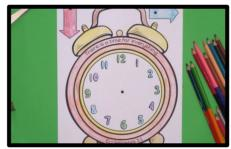
- Template on white card.
- Colouring pencils or crayons
- Scissor
- Fastener pin
- Some sticky tape



What to do




Print the template onto white card and collect supplies



Colour in the picture of the clock and the hands



Cut out the clock and the hands.



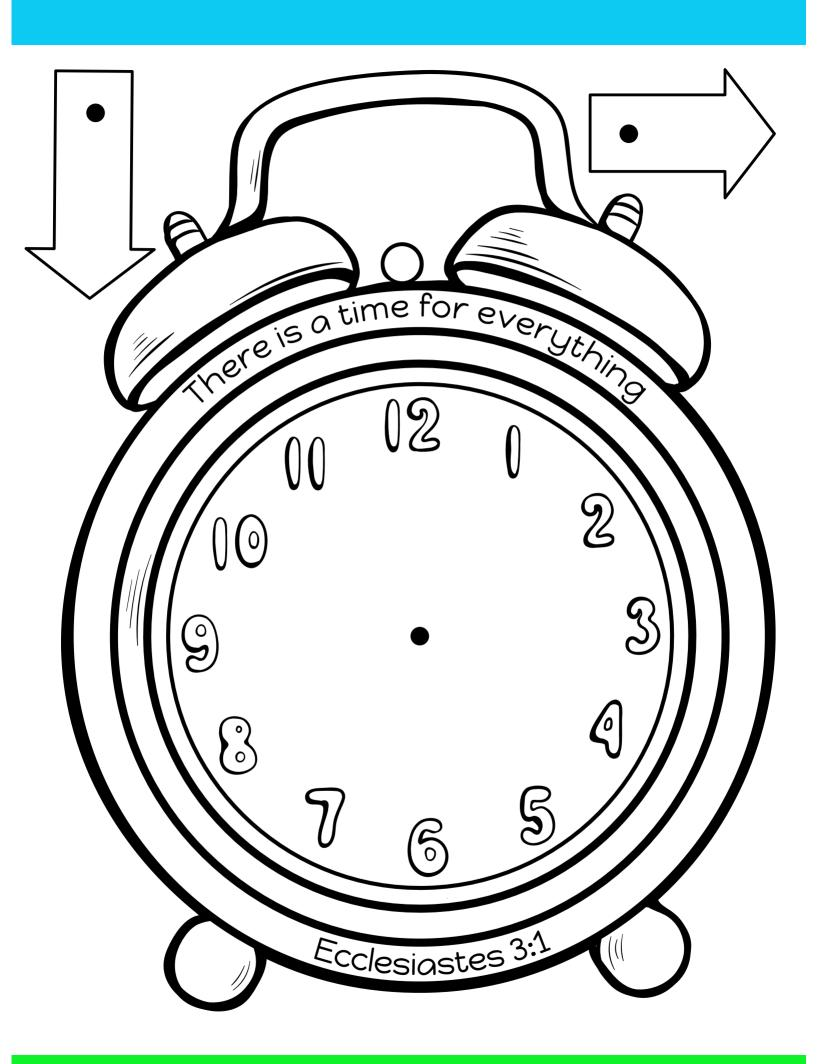
Pin hands to clock with a fastener pin through the black holes as marked.




Cover pin with sticky tape to make safe.




Use the clock to help your child learn the time and memory verse.





There is a time for everything



Ecclesiastes I:1

© 2019 truewaykids.com